# A presentation on road safety and traffic rules





#### Causes of Accidents



Road accidents are often the result of various causes, encompassing human, vehicle, and environmental factors. Human-related causes include distracted driving, speeding, impaired driving, and failure to follow traffic rules. Vehicle-related causes can involve mechanical failures, inadequate maintenance, and design flaws. Environmental factors such as weather conditions and road quality also contribute to accidents.





#### Causes of Accidents



Accidents are unfortunate and often avoidable incidents that can lead to injuries, damage, or even loss of life. Several factors contribute to the occurrence of accidents, ranging from human errors to environmental conditions. One significant cause of accidents is human error. Whether it's distracted driving, impaired judgment due to fatigue or alcohol consumption, or simply not following safety protocols, human mistakes play a pivotal role in many accidents. In today's fast-paced world, distractions from smartphones and other devices have become a major contributor to accidents on the road and in workplaces.





#### Causes of Accidents



Inadequate maintenance and faulty equipment also contribute to accidents.

In industries such as manufacturing, construction, and transportation, accidents can occur due to machinery malfunction or equipment failure. Regular inspections, maintenance, and adherence to safety regulations are crucial in preventing these types of accidents. Furthermore, inadequate training and poor understanding of safety procedures can lead to accidents. When individuals are not properly trained to operate machinery or handle hazardous materials, the risk of accidents increases significantly. Employers and organizations must invest in comprehensive training programs to ensure that employees are equipped with the necessary skills to carry out their tasks safely.



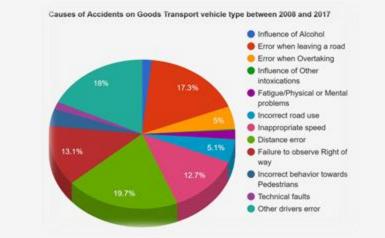


#### Scientific investigation and data collection



Road accidents are a significant concern worldwide, leading to injuries, fatalities, and economic losses. Scientific investigations and data collection play a vital role in understanding the causes and patterns of road accidents, which in turn inform strategies for prevention and improved road safety. These investigations involve multidisciplinary approaches, utilizing engineering, psychology, epidemiology, and other fields to gather and analyze data.





Data collection for road accidents involves several key components. Accident reports, often compiled by law enforcement agencies, provide essential information such as location, time, vehicles involved, and contributing factors. These reports help create a foundation for understanding accident trends. Additionally, data from hospitals, emergency services, and insurance companies offer insights into the severity of injuries and economic costs associated with accidents.



#### Scientific investigation and data collection





Modern technology has revolutionized the way road accident data is collected. Geographic Information Systems (GIS) enable the mapping of accident locations, aiding in identifying high-risk zones and improving infrastructure design. Telematics, onboard sensors, and black box recorders in vehicles provide real-time data on driving behavior, speed, and braking patterns, aiding researchers in understanding driver actions leading up to accidents. In conclusion, scientific investigations and data collection are essential components of understanding road accidents comprehensively. By analyzing data from accident reports, vehicle sensors, surveillance technology, and other sources, researchers can uncover underlying causes and patterns. This knowledge guides the development of effective strategies for road safety, helping reduce accidents, injuries, and fatalities on our roads.



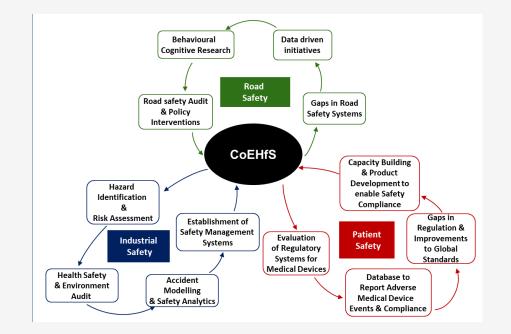






Gathering Detailed Data: Investigating individual accidents requires collecting detailed data from multiple sources, including accident reports, eyewitness accounts, vehicle data, and scene reconstruction. This data provides a comprehensive overview of the accident scenario, helping to uncover contributing factors that might have been overlooked.

Human Factors Analysis: Understanding human behavior is paramount in accident analysis. Researchers examine driver actions, decisions, distractions, and reactions leading up to the accident. This includes investigating factors such as distracted driving, impaired driving (due to alcohol, drugs, or fatigue), speeding, and failure to follow traffic rules.









Environmental and Roadway Factors: Accidents can be influenced by environmental conditions and road design. Analyzing factors like weather conditions, road layout, signage, visibility, and road surface conditions helps pinpoint whether these elements played a role in the accident. For instance, a poorly designed intersection or inadequate road lighting can contribute to accidents.

Vehicle Safety Assessment: The condition of vehicles involved is crucial. Vehicle safety features, maintenance, and crashworthiness can impact the severity of accidents. Analyzing whether seat belts, airbags, brakes, and other safety mechanisms were functioning properly can provide insights into the outcome of the accident.

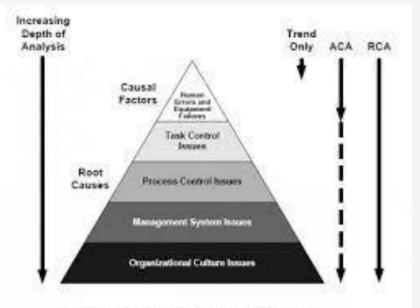


FIGURE 19.2. Incident Investigation Levels of Analysis

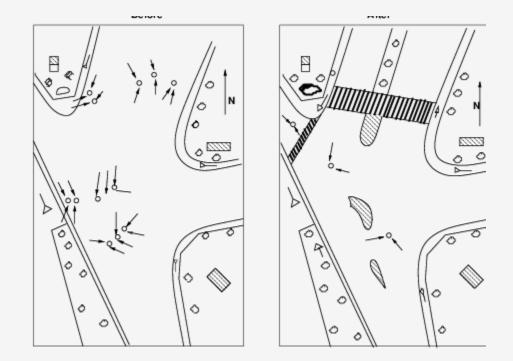






Human Error vs. Systemic Issues: Accidents can result from individual errors or broader systemic issues. Analyzing individual accidents can help distinguish between these two categories. While some accidents may indeed be attributed to driver mistakes, others might reveal patterns suggesting the need for better road infrastructure, stricter enforcement, or improved driver education.

Identifying Trends and Patterns: Aggregating data from multiple individual accidents allows for the identification of trends and common patterns. For instance, if a particular intersection consistently experiences accidents due to poor visibility, this pattern can lead to targeted interventions like better signage or adjustments to traffic flow.



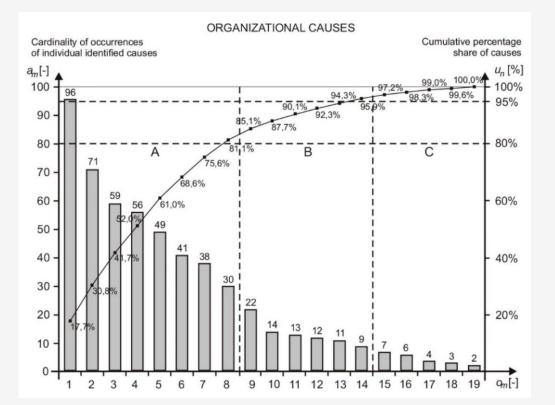






Policy and Prevention Strategies: Accurate analysis of individual accidents informs the development of effective road safety policies and prevention strategies. By addressing root causes, policymakers can implement measures to reduce specific types of accidents, such as introducing traffic calming measures in accident-prone areas or enforcing stricter penalties for certain behaviors.

Chain of Events: Many accidents involve a sequence of events that culminate in the crash. Identifying the chain of events leading to the accident is essential to understanding the contributing factors. This might involve examining the actions of multiple drivers, pedestrians, or even external factors like sudden animal crossings



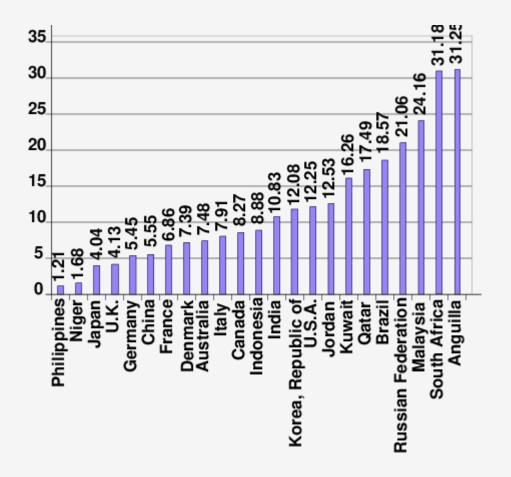


#### Statistical methods of Analysis of Accident Data




Cross-Tabulation (Contingency Tables): Cross-tabulation is used to explore relationships between two categorical variables. It helps determine whether there's a significant association between variables such as accident severity and weather conditions, or age and the type of vehicles involved.

Regression Analysis: Regression analysis examines the relationship between a dependent variable and one or more independent variables. In the context of accident data, it can be used to understand how factors like speed, road conditions, and vehicle type impact accident severity. Multiple regression can account for the influence of multiple variables simultaneously.





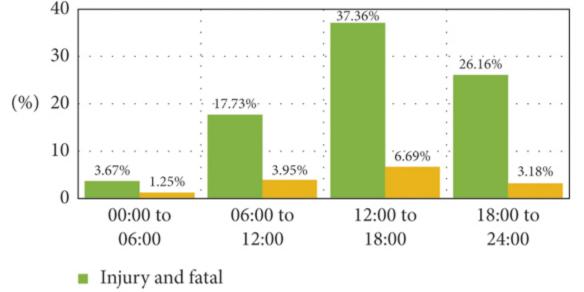




Time-Series Analysis: Time-series analysis is used to study patterns over time. By analyzing accident data chronologically, it's possible to identify seasonal variations, trends, and recurring patterns in accidents. This information can guide targeted interventions during specific time periods.

Cluster Analysis: Cluster analysis groups similar accidents together based on certain characteristics. This technique can help identify accident "hotspots" or locations where accidents tend to cluster. It's valuable for making decisions about improving road infrastructure or increasing enforcement in specific areas.

Factor Analysis: Factor analysis is used to identify underlying factors that contribute to observed patterns in data. It helps simplify complex datasets by identifying commonalities among variables. In accident analysis, it might reveal underlying factors contributing to a particular type of accident.



Damage



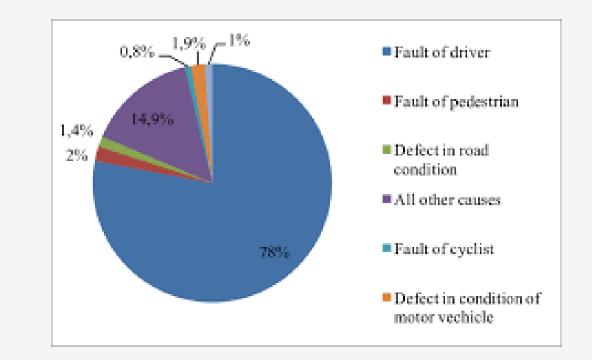
### Basic concepts of Road accident statistics



Spatial Analysis: Spatial analysis involves examining the geographical distribution of accidents. Geographic Information Systems (GIS) can help create maps that highlight accident-prone areas, aiding in targeted interventions and resource allocation.

Chi-Square Test: The chi-square test assesses whether there's a significant association between two categorical variables. It can be useful for exploring relationships between factors like gender and accident type or age and seat belt usage.

Survival Analysis: Survival analysis is employed when the focus is on time-to-event data, such as the time it takes for an accident to occur after a certain trigger. This method is particularly relevant for analyzing accident recurrence or studying the time intervals between accidents.



19AUO303 - Road Safety & Traffic Rules/Mr. Subramanian [AP/Auto/SNSCT]



#### Basic concepts of Road accident statistics

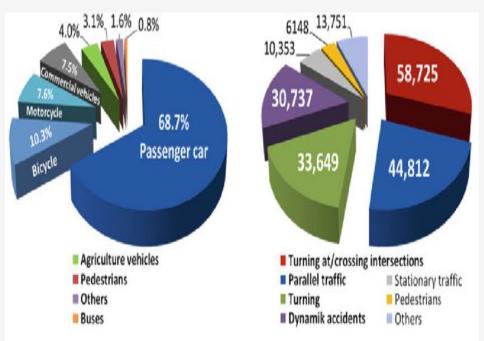


Incident Count: This refers to the total number of road accidents that occur within a specific time frame, usually a year. It provides an overview of the scale of the road accident problem in a particular region or jurisdiction.

Accident Rate: The accident rate is the number of accidents that occur per a specific unit of exposure, often measured in terms of vehicle miles or kilometers traveled. This rate helps normalize the accident count based on the amount of traffic on the road.

Severity: Accidents are often categorized based on their severity, such as fatal, serious injury, minor injury, or property damage only. These categories help understand the human and economic impact of accidents.

Casualties: Casualties include both the number of people injured and the number of fatalities resulting from road accidents. They provide a clear measure of the human toll of accidents. 19AUO303 - Road Safety & Traffic Rules/Mr. Subramanian [AP/Auto/SNSCT]



Collision Types: Road accidents can be classified based on collision types, such as rear-end collisions, side collisions, head-on collisions, and more. Analyzing collision types helps identify common scenarios that lead to accidents.

Marands road location. Application of computer analysis of accident data

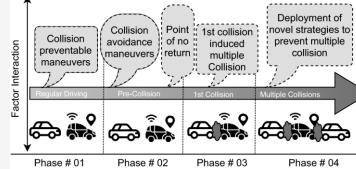
Contributing Factors: These are the factors that play a role in causing or exacerbating accidents. Common contributing factors include speeding, distracted driving, drunk driving, weather conditions, road design, and vehicle defects.

Demographics: Road accident statistics often include demographic information about individuals involved in accidents, such as age, gender, and sometimes occupation. This information helps identify high-risk groups.

Time and Location: Analyzing when and where accidents occur is crucial for targeted interventions. Time-of-day, day-of-week, and seasonal patterns can reveal insights about when accidents are most likely to happen. Geographic data helpsoldentify accident-prone areas. Rules/Mr. Subramanian [AP/Auto/SNSCT]

#### 1st collisio Collision avoidance of no induced preventable maneuvers multiple maneuvers Collisio Phase # 02





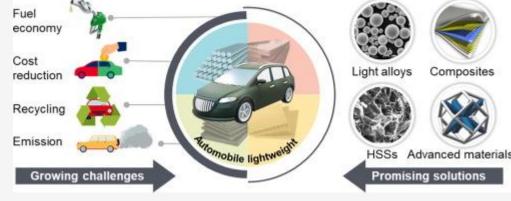
performance function: The empirical Bayes method Identification of location. Application of computer analysis of accident data

Road Types: Statistics can distinguish between accidents that occur on different types of roads, such as highways, local roads, intersections, or roundabouts. This helps in understanding the context and factors associated with each road type.

Causative Factors: Causative factors go beyond contributing factors to identify the primary reasons behind accidents. For instance, while speeding might be a contributing factor, the primary cause might be reckless driving.

Trends and Patterns: Over time, road accident statistics can reveal trends and patterns. These might include changes in accident rates, shifts in the types of accidents, or improvements due to safety initiatives.

Comparative Analysis: Road accident statistics can be compared across different regions, countries, or time periods to identify variations in 19AUO303 - Road Safety & Traffic accident rates, contributing factors, and outcomes. Rules/Mr. Subramanian [AP/Auto/SNSCT]

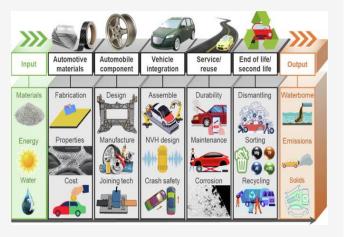




performance function: The empirical Bayes method Identification of accident data

Safety Performance Function (SPF): An SPF is a mathematical model that describes the relationship between a set of factors (such as traffic volume, road geometry, weather conditions, etc.) and the expected number of accidents on a specific road segment or location. It helps transportation professionals identify high-risk locations and make informed decisions about safety improvement strategies. SPF models are often developed using historical accident data and various statistical techniques.

Empirical Bayes Method: The empirical Bayes method is a statistical technique used to adjust or "shrink" estimates towards an overall mean, accounting for the uncertainty in the data. In the context of road safety, the empirical Bayes method is applied to SPF models to improve their accuracy. It helps mitigate the effects of random fluctuations in accident data and provides a more stable estimate of the safety performance of different <sup>10/3/2023</sup> Rules/Mr. Subramanian [AP/Auto/SNSCT]





Identification of Hazardous Road Locations: By applying the empirical Bayes method to SPF models, transportation professionals can identify hazardous road locations more accurately. The method helps distinguish between locations where observed high accident rates are likely due to random chance and locations where there is a genuinely higher risk of accidents. This refined identification allows for more targeted allocation of resources for safety improvements.

Application of Computer Analysis of Accident Data: The application of computer analysis involves using advanced computational tools and software to process and analyze large volumes of accident data. Computer analysis can efficiently handle complex SPF modeling, empirical Bayes calculations, and data visualization. It enables transportation experts to extract meaningful insights from vast amounts of accident data, assisting in <sup>10/3/2023</sup> in hazardous road locations and designing Rules/Mr. Subramanian etter/Auxe/sinterventions.

## performance function: The empirical Bayes method Identification of Identification of computer analysis of accident data

