

## **SNS COLLEGE OF TECHNOLOGY An Autonomous Institution Coimbatore-35**

Accredited by NBA – AICTE and Accredited by NAAC – UGC with 'A++' Grade Approved by AICTE, New Delhi & Affiliated to Anna University, Chennai

## **DEPARTMENT OF ELECTRONICS & COMMUNICATION ENGINEERING 23ECT203 – DIGITAL SIGNAL PROCESSING**

II YEAR/ IV SEMESTER

## **UNIT 1 – DISCRETE FOURIER TRANSFORM**

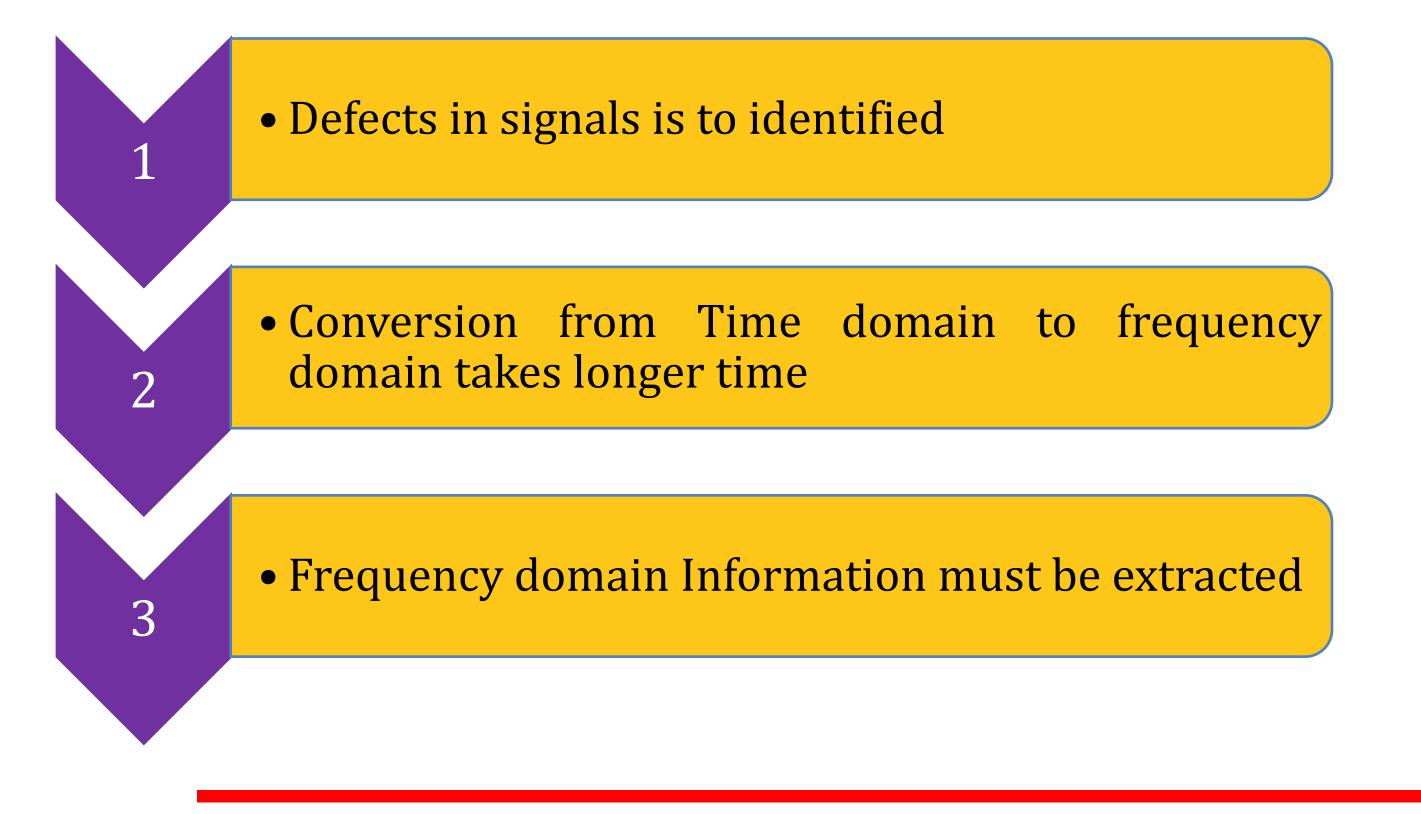
TOPIC – Introduction to DFT

Introduction to DFT/23ECT203 – DIGITAL SIGNAL PROCESSING/Dr.NJR MUNIRAJ/DEAN-ECE/SNSCT









Introduction to DFT/23ECT203 – DIGITAL SIGNAL PROCESSING/Dr.NJR MUNIRAJ/DEAN-ECE/SNSCT







# 3 Time to frequency domain conversion and process faster

20-Feb-25

Introduction to DFT/23ECT203 –DIGITAL SIGNAL PROCESSING/Dr.NJR MUNIRAJ/DEAN-ECE/SNSCT

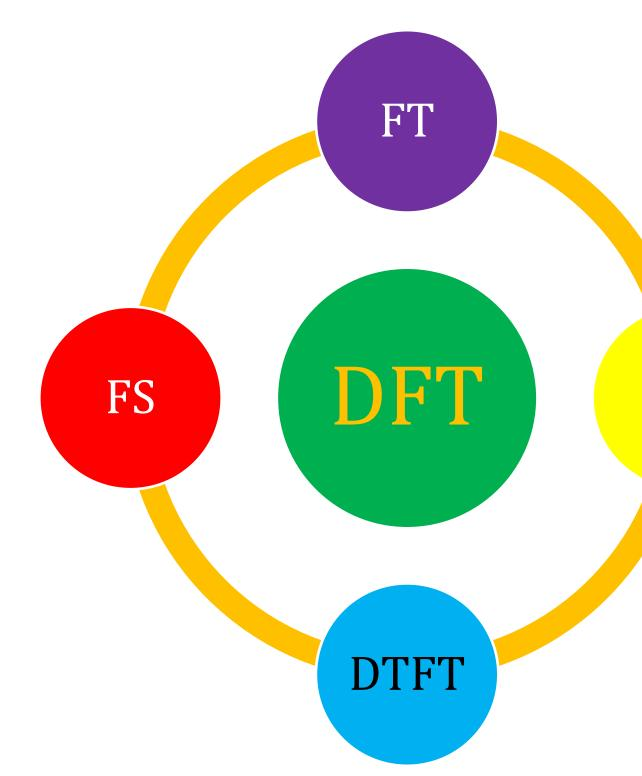




2







20-Feb-25

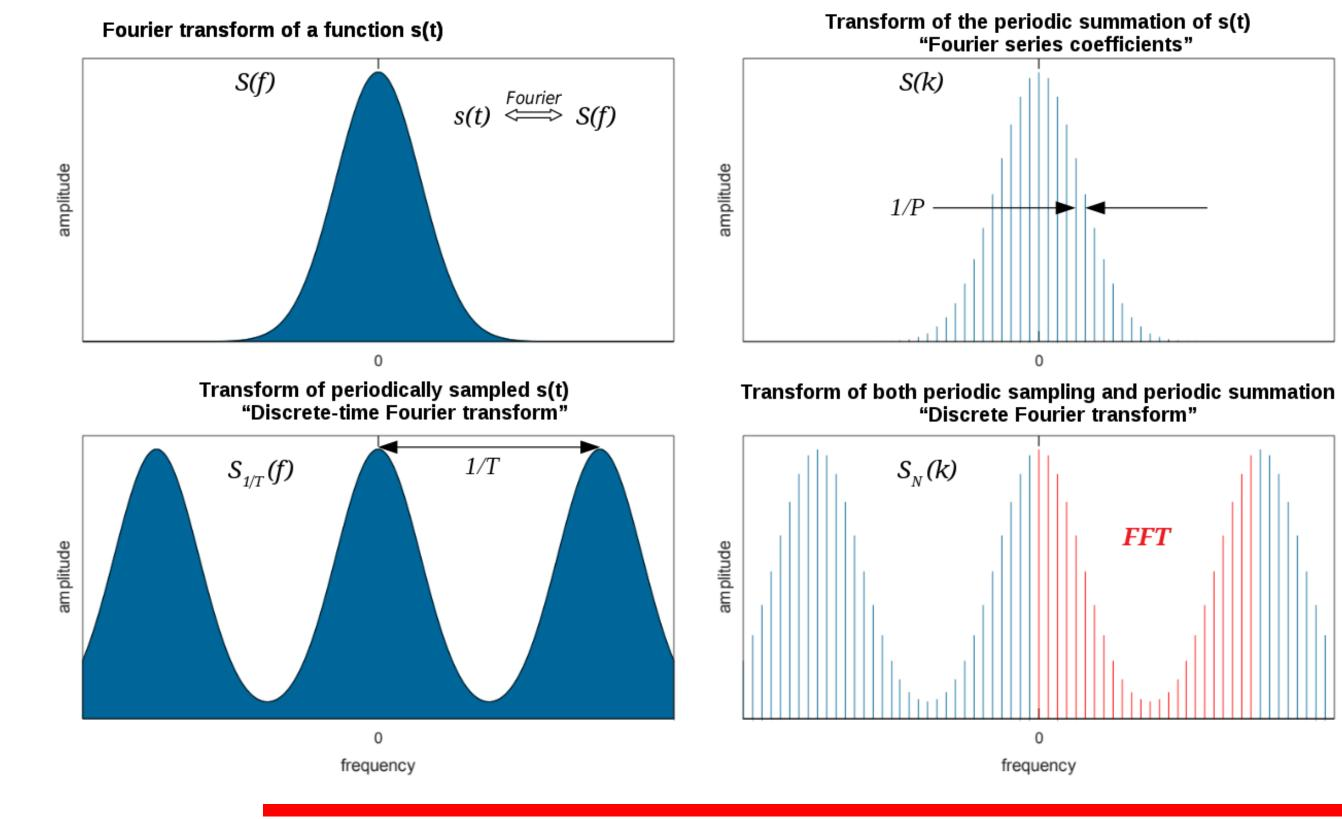
Introduction to DFT/23ECT203 –DIGITAL SIGNAL PROCESSING/Dr.NJR MUNIRAJ/DEAN-ECE/SNSCT



## DFS



#### FOURIER COEFFICIENTS REPRESENTATION



Introduction to DFT/23ECT203 – DIGITAL SIGNAL PROCESSING/Dr.NJR MUNIRAJ/DEAN-ECE/SNSCT







For a discrete time sequence we define two classes of Fourier **Transforms:** 

• The DTFT (Discrete Time FT) for sequences having infinite duration,

• The DFT (Discrete FT) for sequences having **finite** duration.







DTFT AND INVERSE DTFT

DTFT

 $X(\omega) = DTFT\{x(n)\} = \sum x(n)e^{-j\omega n}$ 

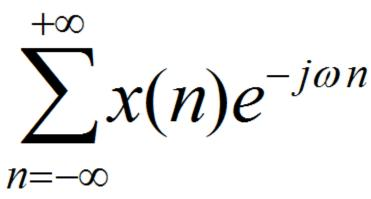
**Inverse DFT** 

 $x(n) = IDTFT\left\{X(\omega)\right\} = \frac{1}{2\pi} \int_{-\infty}^{+\infty} X(\omega)e^{j\omega n}d\omega$ 

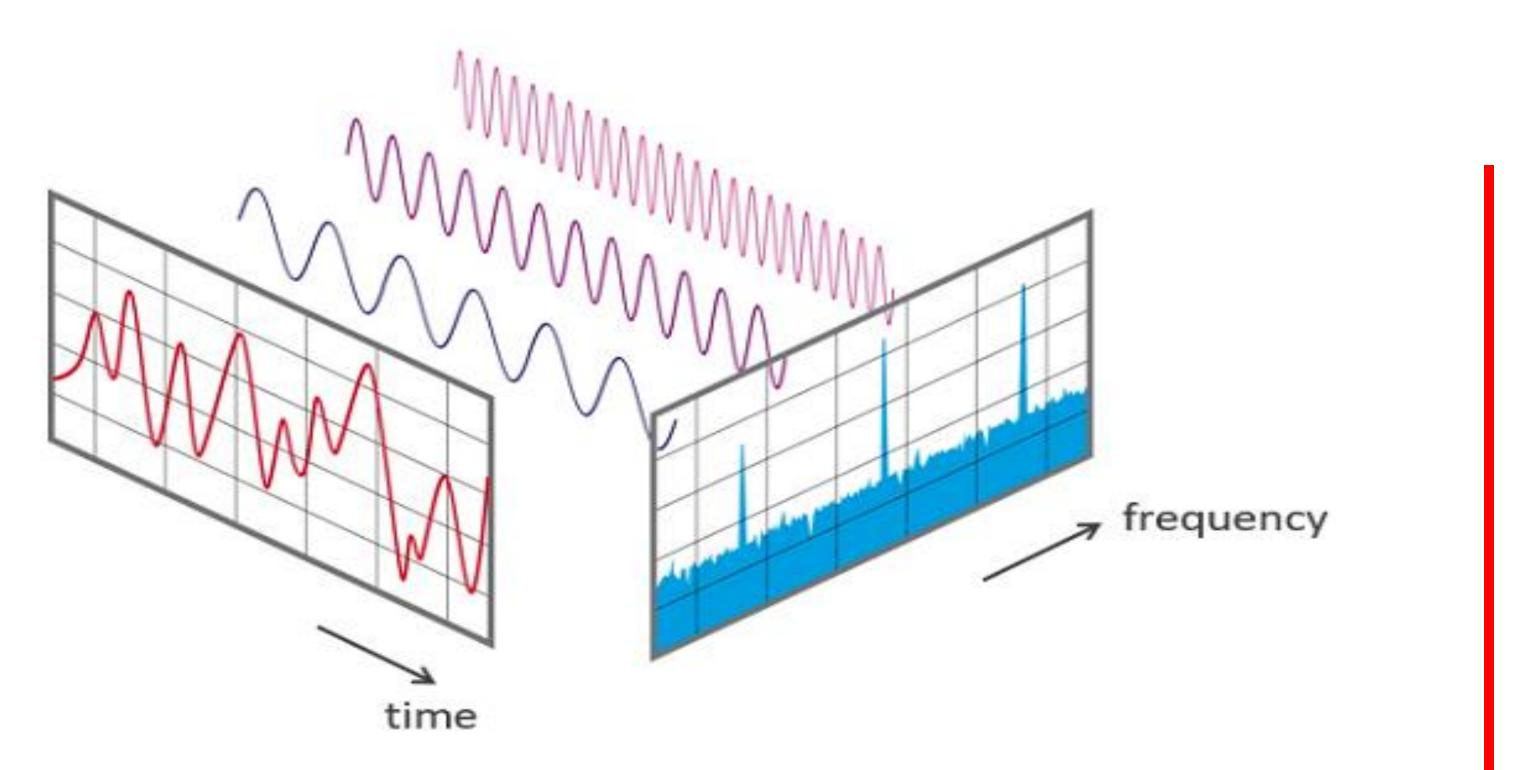
Introduction to DFT/23ECT203 – DIGITAL SIGNAL PROCESSING/Dr.NJR MUNIRAJ/DEAN-ECE/SNSCT











20-Feb-25

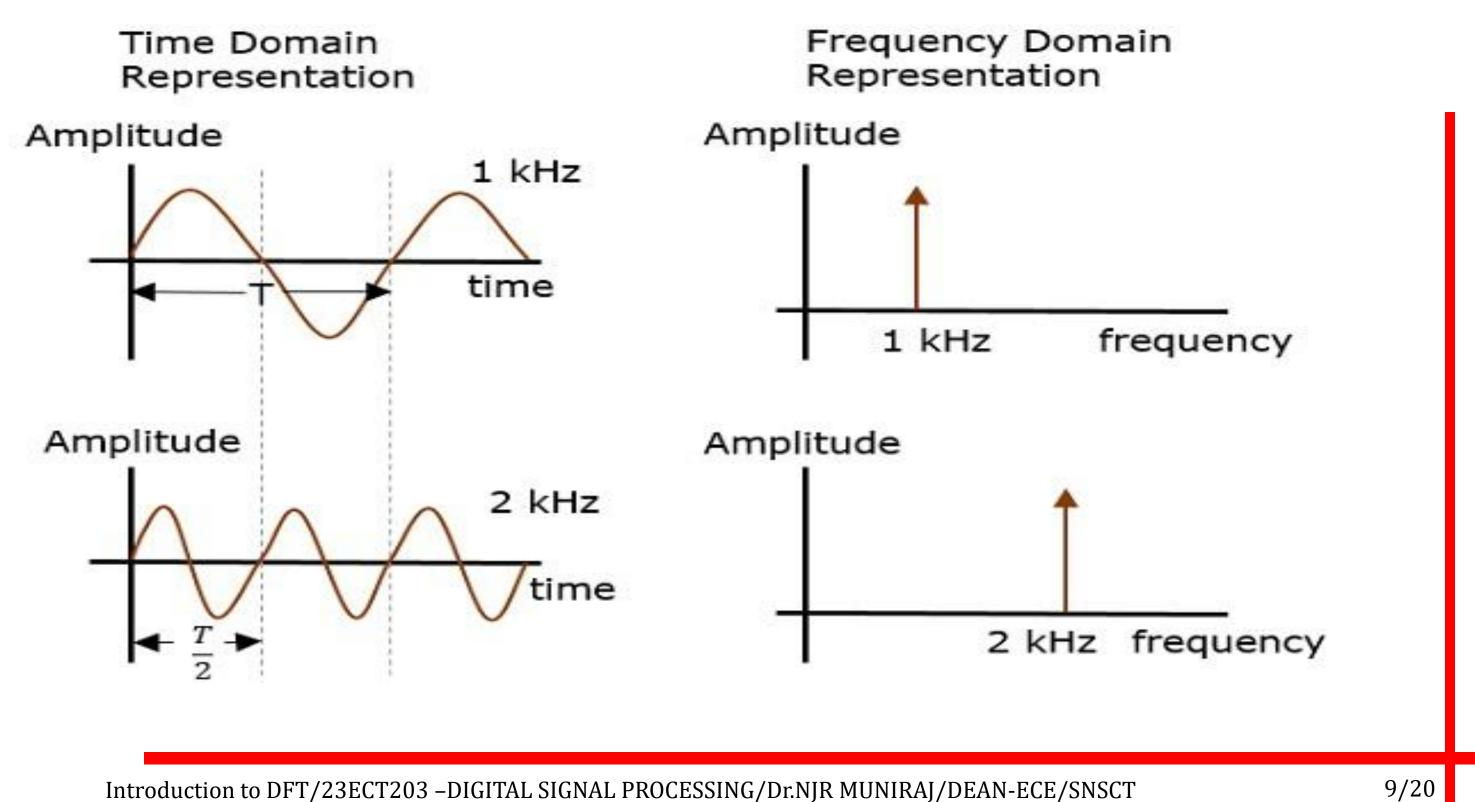
Introduction to DFT/23ECT203 –DIGITAL SIGNAL PROCESSING/Dr.NJR MUNIRAJ/DEAN-ECE/SNSCT







#### **REPRESENTATION OF SIGNALS**



Introduction to DFT/23ECT203 –DIGITAL SIGNAL PROCESSING/Dr.NJR MUNIRAJ/DEAN-ECE/SNSCT



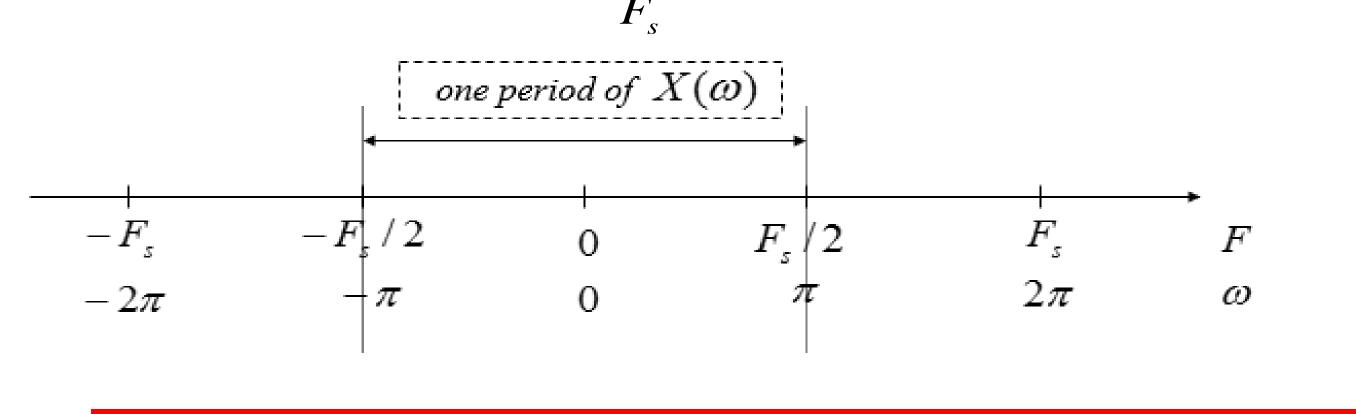




- The DTFT **X(\omega)** is periodic with period  $2\pi$
- The frequency  $\boldsymbol{\omega}$  is the digital frequency and therefore it is limited to the interval

 $-\pi < \omega < +\pi$ 

• The digital frequency  $\boldsymbol{\omega}$  is a normalized frequency relative to the sampling  $\omega = 2\pi \frac{F}{F_{s}}$ frequency, defined as

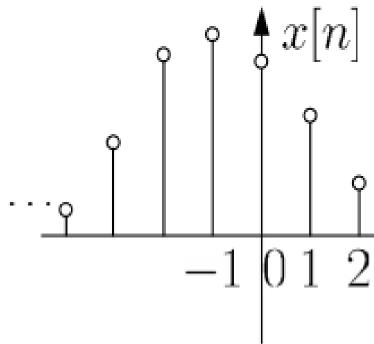








#### **DFT REPRESENTATION**



## $-3\pi \ -2\pi \ -\pi$ 0

#### **Freq Domain**

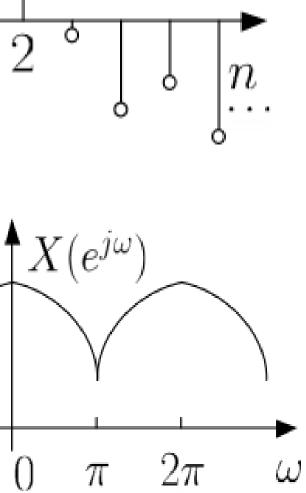
**Time Domain** 

20-Feb-25

Introduction to DFT/23ECT203 –DIGITAL SIGNAL PROCESSING/Dr.NJR MUNIRAJ/DEAN-ECE/SNSCT









*In Discrete Fourier Transform, Given a finite sequence* 

$$x = [x(0), x(1), ..., x(N-1)]$$

its Discrete Fourier Transform (DFT) is a finite sequence

$$X = DFT(x) = [X(0), X(1), ..., X(N-1)]$$

Where 
$$X(k) = \sum_{n=0}^{N-1} x(n) w_N^{kn}, \quad w_N =$$





1)]

 $=e^{-j2\pi/N}$ 





INVERSE DISCRETE FOURIER TRANSFORM

*In Inverse Discrete Fourier Transform, Given a sequence* 

$$X = [X(0), X(1), ..., X(N-1)]$$

its Inverse Discrete Fourier Transform (IDFT) is a finite sequence

x = IDFT(X) = [x(0), x(1), ..., x(N-1)]

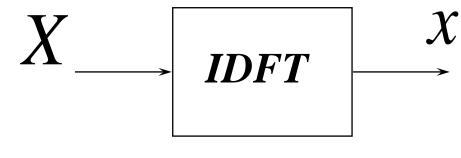
Where

$$x(n) = \frac{1}{N} \sum_{k=0}^{N-1} X(k) w_N^{-kn}, \quad w_N$$





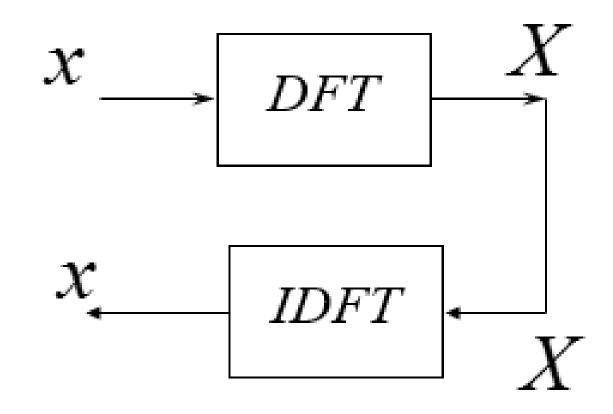
- L)|



 $v = e^{-j2\pi/N}$ 



#### The DFT and the IDFT form a transform pair.



The DFT is a numerical algorithm, and it can be computed by a digital computer.

20-Feb-25

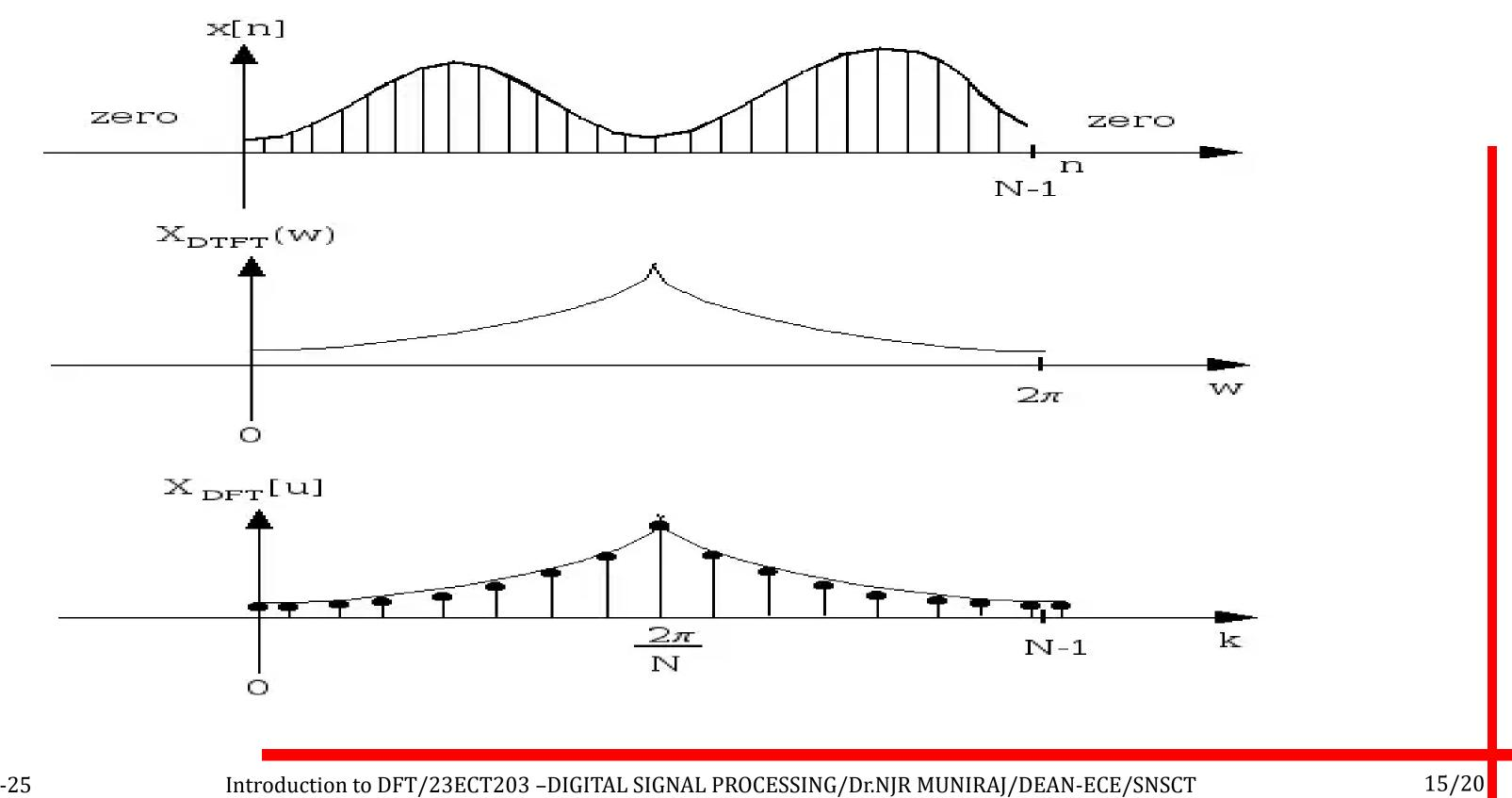
Introduction to DFT/23ECT203 – DIGITAL SIGNAL PROCESSING/Dr.NJR MUNIRAJ/DEAN-ECE/SNSCT







#### **REPRESENTATION OF DTFT & DFT**









### **PROPERTIES OF DFT**

Pro	operty	Time Domai
1. I	Linearity	$ax_1[n] + bx_2[n]$
2. ]	Time-shifting	x[n-m]
3. I	Frequency-shifting (modulation)	$e^{-j2\pi k_0 n/N} x[n]$
4. ]	Time reversal	x[-n]
5.0	Conjugation	$x^*[n]$
6. 7	Time-convolution	$x_1[n] \otimes x_2[n]$
7. I	Frequency-convolution	$x_1[n]x_2[n]$



## in Frequency Domain $aX_{1}[k] + bX_{2}[k]$ *i*] $e^{-j2\pi km}X(k)$ $X(k - k_0)$ X(-k) $X^*(-k)$ $X_1[k]X_2[k]$ $\frac{1}{N}X_1[k] \otimes X_2[k]$



### **APPLICATIONS OF DFT**

- 1. Spectral Analysis
- 2. Image Processing
- 3. Signal Processing

#### **Other Applications:**

- 1. Sound Filtering
- 2. Data Compression
- 3. Partial Differential Equations
- 4. Multiplication of large integers







## DIFFERENCE B/W DFT & IDFT

	DFT (Analysis transform)	IDFT (Synthesis tra
50 SAAD	DFT is finite duration discrete frequency sequence that is obtained by sampling one period of FT. DFT equations are applicable to causal finite duration sequences. Mathematical Equation to calculate DFT is given by $\frac{N-1}{N-1} = \sum_{n=0}^{N-1} \frac{n - j^2 \prod_{n=0}^{N-1} \frac{n}{n}}{n=0}$	IDFT is inverse DFT domain representation sequence) form of x( IDFT is used basic response of a filter transfer function. Mathematical Equat by N-1 $x(n) = 1/N \sum X (k) = 0$
	Thus DFT is given by X(k)= [WN][xn]	In DFT and IDFT disign of exponent of two Thus $x(n)=1/N [WN]^{-1}[Y$





#### ansform)

T which is used to calculate time ion (Discrete time (k).

cally to determine sample for which we know only

tion to calculate IDFT is given

## $e^{j2} \prod kn / N$

lifference is of factor 1/N & widdle factor.

#### XK]



### ASSESSMENT

- **Define DFT** 1.
- What is meant by IDFT. 2.
- Give some applications of Fourier Transform. 3.
- Define DFT Pair. 4.
- The DTFT (Discrete Time FT) for sequences having ---5.
- *Determine DFT of*  $x(n) = \{1, 0, 1, 0\}$ 6.



#### ----- duration



# THANK YOU

20-Feb-25

Introduction to DFT/23ECT203 –DIGITAL SIGNAL PROCESSING/Dr.NJR MUNIRAJ/DEAN-ECE/SNSCT





